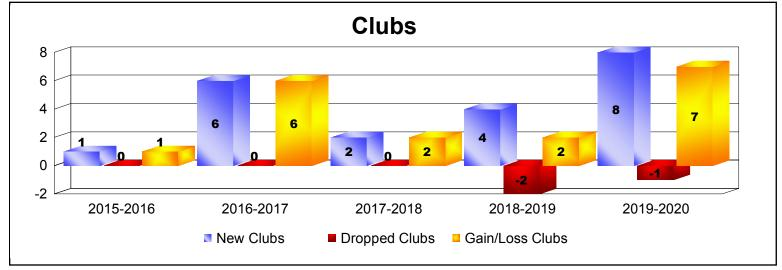
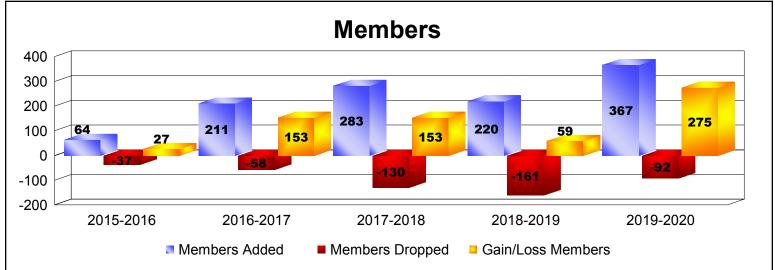
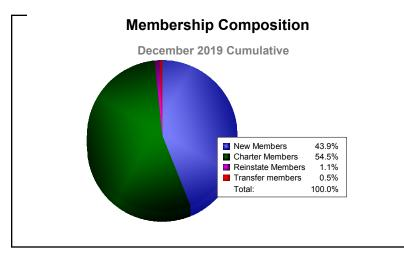
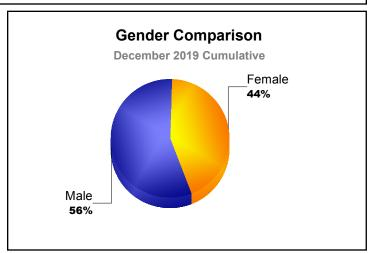
District 301A3 As of December 2019 Cumulative

Year	New Clubs	Dropped Clubs	Gain/ Loss Clubs	New Members	Charter Members	Reinstate Members	Transfer Members	Total Member Added	Total Members Dropped	Gain/ Loss Members
2015-2016	1	0	1	43	21	0	0	64	-37	27
2016-2017	6	0	6	77	133	1	0	211	-58	153
2017-2018	2	0	2	207	61	3	12	283	-130	153
2018-2019	4	-2	2	101	115	2	2	220	-161	59
2019-2020	8	-1	7	161	200	4	2	367	-92	275
Average	4	-1	4	118	106	2	3	229	-96	133









MBR0065 Page 1 of 1 1/6/2020 4:35:11AM